# A SV Method Approach for Attack Prevention Mechanism

<sup>1</sup>CH P S S Srujana and <sup>2</sup>R Bala Dinakar

<sup>1</sup>PG Student, <sup>2</sup>Assistant Professor,

<sup>1,2</sup>Department of Computer Applications, Godavari Institute of Engineering and Technology, Rajahmundry, India

Abstract— Spoofing attacks are one of the most concerned attacks which are giving major impact on the performance of the network. Though the node can be identified by using cryptography securities, but they increase the overhead of the system. So we propose an approach i.e physical property associated with each node in the network and they don't rely on cryptography. So here detecting spoofing attack and identifying them and locating the multiple adversaries we implement a spatial correlations signal strength from wireless network nodes to detect the spoofing attacks. We then formulate the problem detection by using multiclass clustered based mechanism to determine the number of attackers and we explore the support vector method to improve the accuracy. To determine the number of attackers we develop a tool called as integrated detection and location that can identify the multiple attackers.

*Keywords*—Remote system security, Spoofing assault, Attack discovery, Localization

# I. INTRODUCTION

Detecting the spoofing attacks is a very probabilistic approach. To address the applications of cryptography need a trusted key destruction system management and maintained a model and machinist. But implementing them give the overhead cost on the servers. So crypto methods is serious concern for the most of the wireless network nodes and they are easily accessible which makes memory to be scanned each attacker they have the hard falsify and reliant in cryptography the focus on the static node which are common for spoofing the work are closely monitored and related the use of matching rules of signal print for spoofing detection RSS readings using a Gaussian mixture model and RSS and K-means cluster analysis to detect spoofing attacks. However, none of these approaches has the ability to determine the number of attackers when multiple adversaries use a same identity to launch attacks, which is the basis to further localize multiple adversaries after attack detection. Although studied how to localize adversaries, it can only handle the case of a single spoofing attacker and cannot localize the attacker if the adversary uses different transmission power levels.

It is for some time known aggressors may utilize fashioned source IP deliver to hide their genuine areas. To catch the spoofers, various IP traceback systems have been proposed. Notwithstanding, because of the difficulties of arrangement, there has been not a generally embraced IP traceback arrangement, in any event at the Internet level. In like manner, the mist on the zones of spoofers has never been scattered till now. This paper proposes latent IP follow back (PIT) that sidesteps the organization troubles of IP traceback methods. PIT examines Internet Control Message Protocol blunder messages (named way backscatter) activated by ridiculing movement, and tracks the spoofers in view of open accessible data (e.g., topology). Along these lines, PIT can discover the spoofers with no sending prerequisite. This paper delineates the causes, accumulation, and the measurable outcomes on way backscatter, shows the procedures and adequacy of PIT, anddemonstrates the caught areas of spoofers through applying PIT on the way back scramble informational collection A summed up assault identification conspire that can distinguish ridiculing assaults and also decide the warning of the assault utilizing grouping and examination strategies with spatial connections among typical system and in addition an incorporated discovery and restriction framework can recognize the assaults as investigations the places of numerous foes even the power levels are extraordinary.

#### II. LITERATURESURVEY

Detecting the spoofing attacks is a very probabilistic approach to address the applications of cryptography need a trusted key destruction system management and maintained a model and machinist but implementing them give the overhead cost on the servers so crypto methods is serious concern for the most of the wireless network nodes and they are easily accessible which makes memory to be scanned each attacker they have the hard falsify and reliant in cryptography the focus on the static node which are common for spoofing the work are closely monitored and related the use of matching rules of signal print for spoofing detection RSS readings using a Gaussian mixture model and RSS and K-means cluster analysis to detect spoofing attacks. However, none of these approaches has the ability to determine the number of attackers when multiple adversaries use a same identity to launch attacks, which is the basis to further localize multiple adversaries after attack detection. Although studied how to localize adversaries, it can only handle the case of a single spoofing attacker and cannot localize the attacker if the adversary uses different transmission power levels.

The focus is on static nodes in this work, which are common for spoofing scenarios. The works that are closely related are Proposed the use of matching rules of signal prints for spoofing detection, modeled the RSS readings using a Gaussian mixture model and used RSS and K-means cluster analysis to detect spoofing attacks. Nonetheless, none of these methodologies can decide the quantity of assailants when numerous foes utilize a same personality to dispatch assaults, which is the premise to additionally confine various enemies after assault discovery. In spite of the fact that contemplated how to limit enemies, it can just deal with the instance of asolitary satirizing aggressor and can't confine the assailant if the enemy utilizes distinctive transmission control levels.

#### III. RELATED WORK

Most of the approach to prevent spoofing attacks are using the crypto system have introduced a secure and efficient framework for key management which uses the Public Key by applying a secret sharing scheme in group communications. Wool has introduced the key management mechanism with periodic key to the host systemfor prevention of the the off security. The recent approaches are

2<sup>nd</sup> National Conference on Emerging Trends in Computing (NCETC-2K18) Organized by Department of Computer Applications, Godavari Institute of Engineering and Technology, Rajahmundry, Andhra Pradesh on 2 & 3 Feb 2018 33 | P a g e

using the physical properties with the wireless transmission to overcome the attack in networks. They introduced the channel construct confirmation situated in light of the remote channels reaction with the space a channel-based verification framework has been utilized separate between transmitters at various locations. Thus to identify caricaturing assaults in remote systems. Brik by any stretch of the imagination. concentrated on the biometric check and mark framework which separates the radio attractive marks, for example, recurrence and stage blunders and I/q balance to guard against the character Li and Trappe executed a procedure of security layer that uses the connections in light of the parcel movement with the MAC grouping number and example for discovery of The MAC grouping number has likewise been utilized as a part of to perform satirizing location. Be that as it may, the movement example can be effortlessly caught and can be reframed by the warning utilizing RSS to protect against mocking assaults are most firmly Faria and Cheriton proposed the utilization of coordinating tenets of flag prints for parodying location. Also, Link Quality Indicator (LQI) to approve the message however these methodologies are not appropriate for recognizing the quantity of assailants who are propelling the pernicious movement. The RSS is a better approach since it can secure the remote foundation which are exceptionally related with areas . By utilizing the range-based calculations which include remove estimation of the points of interest by taking into different parameters, for example, RSS ,Time Of Arrival (TOA), Time Difference Of Arrival (TDOA), and heading of landing (DOA). This plan depends for the most part on the spatial data utilized for the assault recognition rather than cryptographic-based methodologies. Moreover, this plan has the better approach since none of the current work can decide the quantity of assailants when there are various enemies taking on the appearance of Moreover, this pattern can limit different foes notwithstanding when the aggressors fluctuating their transmission control levels to trap the arrangement of their actual areas

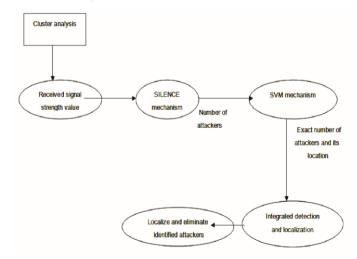


Figure 1: Architecture Detecting and localizing multiple spoofing

## IV. PROPOSED WORK

The way misfortune type is set to 2.5 and the standard deviation of shadowing is 2 dB. From the figure, we watched that the ROC bends move to the upper left while expanding the separation between two gadgets. This demonstrates the more remote away the two hubs are isolated, the better location execution that our strategy can accomplish. This is on the grounds that the recognition execution is corresponding to the non-centrality.

Parameter which is spoken to by the separation between two remote hubs together with the historic points. Since under a satirizing assault, the RSS readings from the casualty hub and the mocking assailants are combined, this perception recommends that we may direct bunch investigation over RSSbased spatial connection to discover the separation in flag space and further identify the nearness of ridiculing aggressors in physical space. The System Evolution is another strategy to dissect group structures and gauge the quantity of bunches. The System Evolution technique utilizes the twin-group demonstrate, which are the two nearest bunches among K potential bunches of an informational collection. The twinbunch demonstrate is utilized for vitality estimation. The Partition Energy means the fringe separate between the twin bunches, while the Merging Energy is ascertained as the normal separation between components in the outskirt district of the The fundamental thought behind utilizing the System Evolution strategy to decide the quantity of assailants is that all whatever is left of bunches are isolated if the twin groups are detachable. The Hit Rate is bring down while regarding four aggressors as mistakes than regarding two assailants as blunders. This demonstrates the likelihood of misclassifying three aggressors as four assailants is higher than that of misclassifying three assailants as two aggressors. The upside of Silhouette Plot is that it is appropriate for assessing the best parcel. While the System Evolution strategy performs well under troublesome cases, for example, when there exists marginally covering amongst bunches and there are littler groups close bigger bunches.

#### V. METHODOLOGY

## A. Dealing with Different Transmission

The caricaturing assailant utilized transmission energy of 10 dB to send bundles, while the first hub utilized 15 dB transmission control level. We watched that the bend of Dm under the distinctive transmission control level movements to the privilege demonstrating bigger Dm esteems. In this way, satirizing assaults propelled by utilizing diverse transmission control levels will be recognized successfully in GADE.

#### **B.** Execution of Detection

The bunch investigation for assault location, Fig. 1 shows the Receiver Operating Characteristic bends of utilizing Dm as a test measurement to perform assault identification for both the 802.11 and the 802.15.4 systems. Table 1 introduces the identification rate and false positive rate for the two systems under various edge settings. The outcomes are empowering, demonstrating that for false positive rates under 10 percent, the recognition rate are over 98 percent when the limit is around 8 dB. Notwithstanding when the false positive rate goes to zero, the recognition rate is still more than 95 percent for the two systems.

#### C. The Number of Attackers

The estimation of the quantity of aggressors will cause disappointment in restricting the various foes. As we don't know what number of enemies will utilize a similar hub character to dispatch assaults, deciding the quantity of aggressors turns into a multiclass discovery issue and is like deciding what number of bunches exist in the RSS readings upholding it all alone information by encoding the information under the approach before putting.

#### D. Attacker Number Determination

The System Evolution is another strategy to dissect group structures and gauge the quantity of bunches. The System

2<sup>nd</sup> National Conference on Emerging Trends in Computing (NCETC-2K18) Organized by Department of Computer Applications, Godavari Institute of Engineering and Technology , Rajahmundry, Andhra Pradesh on 2 & 3 Feb 2018 34 | P a g e

Evolution technique utilizes the twin-bunch show, which are the two nearest groups among K potential groups of an informational collection. The twin-group show is utilized for vitality count.

## E. The Silence Mechanism

The upside of Silhouette Plot is that it is appropriate for evaluating the best segment. While the System Evolution technique performs well under troublesome cases, for example, when there exists marginally covering amongst groups and there are littler bunches close bigger bunches. Notwithstanding, we watched that for both Silhouette Plot and System Evolution techniques, the Hit Rate diminishes as the quantity of aggressors increments, despite the fact that the Precision increments.

#### F. Support Vector Machines-Based Mechanism

The preparation information gathered amid the disconnected preparing stage, we can additionally enhance the execution of deciding the quantity of mocking aggressors. What's more, given a few measurement techniques accessible to recognize the quantity of aggressors, for example, System Evolution and SILENCE, we can consolidate the qualities of these strategies to In this area, we investigate utilizing Support Vector Machines to order the quantity of the caricaturing aggressors.

# VI. ALGORITHM

In order to evaluate the generality of IDOL for localizing adversaries, a set of representative localization algorithms ranging from nearest neighbor matching in signal space (RADAR), to probability-based (Area-Based Probability), and to multi iteration (Bayesian Networks) are chosen.

## A. RADAR-Gridded

RADAR-Gridded utilizes an inserted flag delineate, is worked from an arrangement of found the middle value of RSS readings with known (x, y) areas. Given a watched RSS perusing with an obscure area, RADAR restores the x, y of the closest neighbor in the flag guide to the one to restrict, where "closest" is characterized as the Euclidean separation of RSS focuses in a N-dimensional flag space, where N is the quantity of historic points.

#### B. Area Based Probability (ABP)

ABP also utilizes an interpolated signal map. Further, the experimental area is divided into a regular grid of equal sized files. ABP assumes the distribution of RSS for each landmark follows a Gaussian distribution with mean as the expected value of RSS reading vectors. ABP then computes the probability of the wireless device being at each tile Li, with i = 1...L, on the floor using Baye's rule:

# $P(L_i/s) = P(s/L_i) * p(L_i) / P(s)$

Given that the wireless node must be at exactly one tile satisfying  ${}^{L}_{i=1}P(Li|s) = 1$ , ABP normalizes the

!"#\$%\$&'&()\*%+,\*"-(."+/\*(0-\*1#/(\*'&2-')\*(&'-/34"&,/\*.!\*(#\*&(/\*5#+6&,-+5-\*78\*

# C. Bayesian Networks (BN)

BN restriction is a multi emphasis calculation that encodes the flag to-separate spread model into the Bayesian Graphical Model for confinement. Figure 2 demonstrates the essential Bayesian Network utilized for our examination. The vertices X and Y speak to area; the vertex si is the RSS perusing from the ith historic point; and the vertex Di speaks to the Euclidean

separation between the area indicated by X and Y and the ith milestone. The estimation of si takes after a flag proliferation display  $si = b0i+b1i \log Di$ , where b0i, b1i are the parameters particular to the milestone.

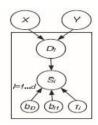


Figure 2: Bayesian graphical model in our study

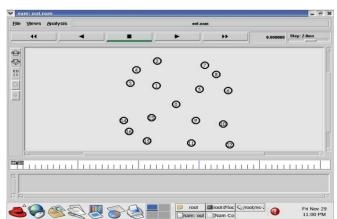
The separation Di =9:;\*< xi)2 + (Y < yi)2 thus relies upon the area (X, Y) of the deliberate flag and the directions (xi, yi) of the point of interest. The system models commotion and exceptions by displaying the si as a Gaussian ,and/("&\$.(&#+\*%"#.+,\*(0-\*%\$#=-\*! Monte Carlo (MCMC) recreation, BN restores the testing dispersion of the conceivable area of X and Y as the confinement result.

Plainstext M if L j=W, where L is the user's attribute list and W is the access. So using CCP-ABE scheme, the cipher text can be abbreviated to a constant size even with increasing number of attributes.

VII. RESULTS

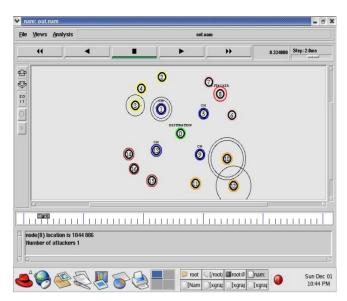
_	Edit		~/spoof Termina	I Go	Help										 	
_	_	_	spoof]#	_		tcl										-
		is set														1
INITI	ALIZE	THE I	IST xLi	stHead												- 11
kl va	luve	27761	3242576	9386 k	2 value	27	7615324	2576938	6							
k1 va	luve	880754	17990608	7495 k	2 value	88	0754799	0608749	5							
k1 va	luve	845907	8161259	6844 k	2 value	84	5907816	1259684	4							- 11
k1 va	luve	172665	6291506	5589 k	2 value	17	2665629	1506558	9							
k1 va	luve	991229	1350733	6241 k	2 value	12	3456789									- 11
Flag	for n	ode(4)	)	-> fal	se											- 11
k1 va	luve	588073	31780026	4491 k	2 value	58	8073178	0026449	1							- 11
k1 va	luve	745902	26904524	7826 k	2 value	2 74	5902690	4524782	6							- 11
kl va	luve	386518	84348013	8037 k	2 value	38	6518434	8013803	7							- 11
k1 va	luve	215333	37067995	843 k2	value	123	456789									- 11
Flag	for n	ode(8)	)	-> fal	se											- 11
k1 va	luve	113610	1806134	0329 k	2 value	11	3610180	6134032	9							
k1 va	luve	446305	5694691	3968 k	2 value	44	6305569	4691396	8							1
k1 va	luve	057706	60678311	18625	2 valu	ie (	5770606	7831118	625							- 11
k1 va	luve	865882	20376106	9193 k	2 value	86	5882037	6106919	3							- 11
k1 va	luve	879406	51229002	6909 k	2 value	87	9406122	9002690	9							- 11
k1 va	luve	178707	5848219	486 k2	value	178	7075848	219486								- 11
k1 va	luve	538378	81024899	2313 k	2 value	53	8378102	4899231	3							- 11
k1 va	luve	520768	35481387	9758 k	2 value	2 52	0768548	1387975	8							- 11
chann	nel.co	:sendt	p - Cal	c high	estAnte	enna	Z_ and	distCST	-							- 11
highe	estAnt	ennaZ_	= 1.5,	dist	CST_ =	558	8.7									- 10
SORTI	ING LI	STS	. DONE !													- 11
[root	eloca	lhost	spoof]#	X con	nection	t to	:0.0 b	roken (	expli	cit ki	11 o	r ser	ver s	hu		

The above Fig shows the generation of random unique key value for all the nodes in the network. Here node 4 and node 8 are declared as false node. Because the key values are different.

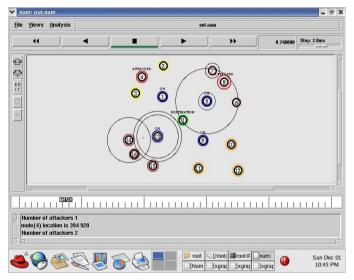


The above shows that the total number of nodes deployed in the network. Here I deployed 17 nodes in the network.

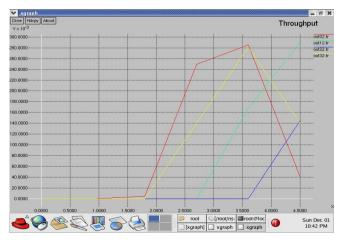
2<sup>nd</sup> National Conference on Emerging Trends in Computing (NCETC-2K18) Organized by Department of Computer Applications, Godavari Institute of Engineering and Technology, Rajahmundry, Andhra Pradesh on 2 & 3 Feb 2018 35 | P a g e



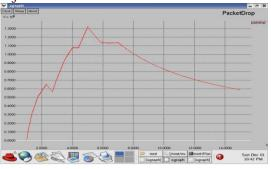
The above Fig shows that the division of network into 4 different clusters and the packet flow in the clusters. Here I show that node 8 is a attacker node. I also show that location of node8.



The above fig shows that node 4 is also a attacker node and location of node 4. The key value of node 4 is used by node 8. Now the compromised node 4 will also act as a attacker node. Now the total numbers of attackers are 2.



The above Fig shows that efficiency of the packets i.e how many packets are reached to its destination.



In the above Fig shows that Packet Loss. Packet Loss is where network traffic fails to reach its destination in a timely manner. Most commonly packets get dropped before the destination can be reached.

#### CONCLUSION

In this work, we proposed to utilize got flag quality based spatial connection, a physical property related with every remote gadget that is difficult to distort and not dependent on cryptography as the reason for recognizing mocking assaults in remote systems. We gave hypothetical examination of utilizing the spatial connection of RSS acquired from remote hubs for assault identification. We determined the test measurement in view of the bunch investigation of RSS readings. Our approach can both identify the nearness of assaults and in addition decide the quantity of enemies, caricaturing a similar hub character, with the goal that we can limit any number Determining the quantity of foes is an especially difficult issue. We created SILENCE, a component that utilizes the base separation testing notwithstanding group examination to accomplish better exactness of deciding the quantity of assailantsthan different techniques under investigation, for example, Silhouette Plot and System Evolution. that utilization bunch investigation alone. Moreover, when the preparation information are accessible we investigated utilizing Support Vector Machinesbased instrument to additionally enhance the precision of deciding the quantity of assailants introduce in the framework. To approve our approach, we directed analyses on two proving grounds through both a 802.11network (Wi-Fi) and a 802.15.4 (ZigBee) arrange in two genuine office building situations. We found that our discovery instruments are exceptionally compelling in both recognizing the nearness of assaults with identification rates more than 98 percent and deciding the quantity of enemies, accomplishing more than 90 percent hit rates and exactness at the same time when utilizing SILENCE and SVM-based system. Further, in light of the quantity of aggressors dictated by our instruments, our incorporated identification and confinement framework can restrict any number of foes notwithstanding when assailants utilizing distinctive The execution of restricting enemies accomplishes comparative outcomes as those under typical conditions, in this manner, giving solid proof of the adequacy of our approach in identifying remote parodying assaults, deciding the quantity of aggressors and limiting foes.

#### References

- J. Bellardo and S. Savage, "802.11 Denial-of-Service Attacks: Real Vulnerabilities and Practical Solutions," Proc. USENIX Security Symp., pp. 15-28, 2003.
- [2] F. Ferreri, M. Bernaschi, and L. Valcamonici, "AccessPoints Vulnerabilities to Dos Attacks in 802.11 Networks," Proc. IEEE Wireless Comm. and Networking Conf., 2004.

2<sup>nd</sup> National Conference on Emerging Trends in Computing (NCETC-2K18) Organized by Department of Computer Applications, Godavari Institute of Engineering and Technology, Rajahmundry, Andhra Pradesh on 2 & 3 Feb 2018 36 | P a g e

- [3] D. Faria and D. Cheriton, "Detecting Identity-Based Attacks in Wireless Networks Using Signalprints,"Proc.ACM Workshop Wireless Security (WiSe), Sept. 2006.
- [4] Q. Li and W. Trappe, "Relationship-Based Detection ofSpoofing- Related Anomalous Traffic in Ad Hoc Networks," Proc. Ann. IEEE Comm. Soc. on IEEE and Sensor and Ad Hoc Comm. and Networks (SECON), 2006.
- [5] B. Wu, J. Wu, E. Fernandez, and S. Magliveras, "Secureand Efficient Key Management in Mobile Ad Hoc Networks," Proc. IEEE Int'l Parallel and Distributed Processing Symp. (IPDPS), 2005.
- [6] A. Wool, "Lightweight Key Management for IEEE 802.11 Wireless Lan's With Key Refresh and Host Revocation," ACM/Springer Wireless Networks, vol. 11, no. 6, pp. 677-686, 2005.
- [7] Y. Sheng, K. Tan, G. Chen, D. Kotz, and A. Campbell, "Detecting 802.11 MAC Layer Spoofing Using

Received Signal Strength," Proc. IEEE INFOCOM, Apr. 2008.

- [8] Y. Sheng, K. Tan, G. Chen, D. Kotz, and A. Campbell, "Detecting 802.11 MAC layer spoofing using received signal strength," in Proc. IEEE INFOCOM, April 2008.
- [9] J. Yang, Y. Chen, and W. Trappe, "Detecting spoofing attacks in mobile wireless environments," in Proc. IEEE SECON, 2009.
- [10] V.Brik, S. Banerjee, M. Gruteser, and S. Oh, "Wireless Device Identification with Radiometric Signatures".
- [11] P.Bahl and V.N.Padmanabhan, "RADAR: Anin Building RF-Based User Location and Tracking System," Proc. IEEE INFOCOM, 2000.
- [12] Y. Chen, W. Trappe, and R. Martin, "Attack Detection In Wireless Localization," Proc.IEEE INFOCOM, Apr.2007
- [13] L.Sang and A.Arora, "Spatial Signatures for Lightweight Security in wireless Sensor Networks", Proc. IEEE INFOCOM, pp.2137-2145, 2008.