Fingerprint Biometric System

T.Buvanesvari¹, A.Saranya²

¹M.Sc., Mphil., Department of Computer Applications, Aringar Anna College of Arts & Science, Krishnagiri, India.

Abstract: In this paper a study of Identity Management for Fingerprint Biometric System is presented. Basic stages of automatic fingerprint systems are explained and a comparison study among three commercially available automatic fingerprint recognition systems is also presented. This study suggests that automatic fingerprint recognition systems performs reliably well as far as recognition is concerned, however there is a number of areas, such as liveness detection and unsupervised recognition, need to be tackled for high security applications, such as border control and anti-terror activities.

Keywords: Automatic Fingerprint Recognition Systems, Biometrics, Identity Management, Security

I. INTRODUCTION

Identity management (IM) is establishing identity of a single person (subject) using one or more of the biometric or non-biometric features. Biometric trait is a biological and behavioral characterises of a subject, such as fingerprint, face, gait (the way the subject is walking) and signature. Nonbiometric feature is anything other than biometric, such as pin number, password and name. Fingerprint is a successful biometric for establishing identity of the subject for a very long time, more than a century. Fingerprint images were captured by manual impressions using ink and identification process was performed manually. This method of identification were limited by many factors, such as poor quality of capturing, short duration template of image, noproper algorithm for matching the fingerprints, manual inspection lead for inaccuracies in matching process and time inefficient process. In the digital age with high computing power at very low cost, Automated Fingerprint Recognition System (AFRS) has become part of our daily life at least in many developed countries like USA and Japan. Some of its applications are building access control, border control, computer & network access, e-government, e-commerce and forensic and criminology. However it should be noted that manual inspection of fingerprints still exist in forensic and criminology as they need specialized ways analyzing the fingerprints as finger prints are not captured by standard methods of fingerprint capturing technologies. Automatic biometric based identity systems involve various stages, such as enrolment, recognition and integration. Enrolment is the stage where feature(s) of the subject is extracted and stored in a database or in a document such as Identity Document (ID) card and passport. Recognition is the process where features of the subject is matched and recognized against the database or identity document such as passport and Identity card. Recognition process can be classified into two, 1:1 matching (authentication) and 1: N matching (identification). 1:1 matching performed when a subject is matched and verified against his identity document using biometric traits. Verifying the picture in the passport against the holder of the passport is basically 1:1 matching. 1: N matching is performed when a subjects' biometric template is matched and checked against a database contains template of biometric traits of many

subjects. Nowadays government and commercial establishments are migrating their identification process from semi-automated systems to fully automated systems. There are many reasons for such migrations and some of them are listed below:

A. More Accurate

Fully automated systems have developed to a level so that they, in most of the cases, outperform manual or semiautomated systems. Algorithms developed to perform the recognition are very advanced and take care of the variability in the biometrics due to various reasons, such as ageing in face, damage in fingerprints and so on [3]. Fingerprint sensing technologies have advanced to a level so that high quality imaging of finger print is now possible.

B. Better time Efficiency

As ultra fast computing is becoming nowadays commonly available, fast identification processing is now practical. Due to that fingerprint matching algorithms now work with very large database to establish identification. Very interesting example is 'unique Indian ID Project', which is currently underway and aimed at enrolling India's whole population of 1.2 billion on its central data base with their biometrics and demographic details and each Indian citizen will be given with a unique ID.

C. Cost Effective

As computing and digital processing become cheaper, the fully automated fingerprint identification systems, in principle, are cost effective in the long run.

D. Adaptability

Computer programs and embedded systems are always updatable and therefore AFRSs are also updatable. It is very useful feature as any developments/improvements in any part of the AFRS can be in cooperated in to the existing system without interrupting the other parts of the AFRSs. The goal of this is paper is to carry out a study on usability of automatic fingerprint recognition in modern world applications. For this study three commercially successful AFRSs is chosen and using their specifications the systems are compared and contrasted. Weaknesses of these systems are also identified as a way forward for future work. Structure of the paper is as fellow; Section 2 discusses biometrics technology in general and compares a number commonly used biometrics traits. Sections 3 explain the basic stages involved in a typical fingerprint based biometric recognition system and briefly discusses recent developments in AFRS. Section 4 compare and contrast three fingerprint based recognition systems and finally the paper is summarized in section 5.

National Conference on Prominent Challenges in Information Technology (PCIT) organized by Computer Science Technical Association (ComSTA), 8th Dec 2015

II. BIOMETRICS TECHNOLOGIES

As mentioned already, the term "biometrics" can be described as a characteristic or as a process. As a characteristic it is a measurable biological (Anatomical or Physiological) and behavioral characteristic that can be used to recognize or identify a person. As a process it is a method of identifying a person based on the person's measurable biological (Anatomical or Physiological) and behavioral characteristic. Physiological characteristics involve face recognition, handprints and fingerprints, veins in hands, capillary vessels in eyes, voice, iris and hand and finger geometry while behavioral characteristics includes voice modulations, hand drawing, signature style, gait and keystroke dynamics. These distinctive characteristics usually do not change during the adult life of a person. A typical automated biometric system consists of five components such as

i) A sensor or transducer system to collect the biometric data and convert it into digital format.

ii) Signal processing modules that build a template with the collected data using certain algorithms.

iii) A database system where these template are stored.

iv) A matching algorithm (either 1:1 or 1:N) which compares the new template with the template/templates stored in the database.

v) A decision process (either fully automated or human assisted) which makes a system level decision based on the result from matching algorithm outcome.

The matching algorithm process as mentioned above can be used as 1:1 matching where the subject is checked against their own template stored in the identify document. The algorithm is posed with the question, "Is this template belong to Mr Smith or not?" Whereas in 1: N matching, the claimants' template is checked against all the templates stored in the database until a match is found. If no match is found, the claimant is denied the authentication or passkey. This time the algorithm is posed with "Who does this biometric data belong to?" Table 1 compare most popular biometric traits used in commercial recognition systems; fingerprint, Hand Geometry, vein, iris, face and voice.Face has also got long history in AFRS, user friendly, able to use without cooperation from the user. However face suffers from low performance and easy spoof attack. While iris shows very high performance and high distinctiveness, it is not user friendly and can be expensive. Therefore its really type of application, social and economical factors decide what type of biometrics is best. Among the biometrics (e.g. face, fingerprint, iris, gait and voice) fingerprint has got many advantages such as high degree of distinctiveness, permanence, performance and acceptability.


III. AUTOMATIC FINGERPRINT RECOGNITION SYSTEM

As already mentioned AFRS involves two stages; enrolment and recognition. Each stage consists of a number of substages. These two stages and their basic sub-stages are illustrated in

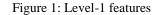
A. Enrolment Stage

This is the stage where each user is enrolled their fingerprint as a unique ID to use services/access of the enroller. This stage consists of five sub-stages as illustrated in Fig. 1. a). Image of the fingerprint of the subject is first

captured using one of fingerprint capturing technologies; {E.g. optical, capacitive and Radio Frequency (RF)}. The captured fingerprint images are then processed at the image enhancement stage so that the following stages can be performed. The resulting image will generally be of binary. A number of features are then extracted from the processed image. Three levels of features are identified in a typical fingerprint image. Level-1 features are ridges and valleys as shown in Fig. 2. As can be seen in this figures, ridge-valley forms a number of different patterns; loop, arch, whorl and tented arch. Level-2 features are shown in Fig. 3; ridge endings, bifurcation (two ridges join), ridge ending or terminations, cross-over (two ridges are connected by a small ridge), point/island (isolated very small ridge) and spur (short branch in a ridge).



Whorl Arch Loop Loop Arch






Figure 2: Level-2 features

Leve-3 features are basically pores, their shape, size and distribution and width of ridges. Pores are very small openings distributed on ridges and they become open to discharge sweat liquid to keep thermal balance of the body. While Level 1 and level 2 features are currently used in commercially available AFRSs, level 3 features is still under research and development stage as it requires high-resolution image capturing to extract and process. However, level 3 features have been intensively used in forensic and high security applications which are mainly based on manual investigation of pores. Once features are extracted, then one or more templates are generated using the extracted features. These templates are then stored in a database for the use in matching process for 1: N matching or in an identity document such as identity card or passport for **3:1 matching**. There is a number AFRS uses more than one fingerprint for increased security and accuracy. The features obtained from the fingerprints are then fused and encrypted for efficient and secured storage 6,7.

B. Recognition Stage

National Conference on Prominent Challenges in Information Technology (PCIT) organized by Computer Science Technical Association (ComSTA), 8th Dec 2015

Recognition stage is illustrated in Fig.1b. When the subject is presented with his finger/fingers to the AFRS, the AFRS first captures the required fingers. The captured fingerprint images are then undergo same image processing procedure as done in the enrolment stage and the same set of features are extracted same way as it is done in enrolment stage.

C. Recent developments in AFRS

The two typical measures used in assessing fingerprint are FAR (False Acceptance Rate) and FRR (False Rejection Rate). The fist one indicates the percentage of wrongly accepted fingerprint and second one indicates the percentage of wrongly rejected fingerprint. Ideally both figures should be zero. However, there are number of reasons theses figures are not zero and some of the reasons are low quality of image capturing technology, inherent pressure applied on the image capturing device when presenting the finger, orientations of finger, permanent or temporary damage in fingers, in ability to exact the features more accurately. There have been number of developments attained over a decade not only to bring FAR and FRR to very close to zero but also to make the recognition process more reliable, robust, highly secured, user friendly and robust. These developments include (but not limited to) high-resolution image capturing sensors, touch-less capturing technology, multi-finger recognitions through fusions and encryption of templates. There are still number of areas needs improvement in AFRS and two of such areas are liveness detection and recognition without the cooperation of the subject.

IV. APPLICATIONS OF ARFS

In this section three products performing automatic fingerprint recognition for identity management are compared and contrasted. DERMALOG AFIS from Dermalog, Germany, MiY-ID from Cogent systems, USA and Morpho (Safran group), USA are chosen for the case studies. The pictures of these products are shown in Fig. 4. [13, 15]. A number of technical attributes of these products are summarized in the Table 2. These data are collected from the technical specifications sheet of the products as posted on their website [14,15]. The first two systems only uses fingerprints and the last one use both fingerprint and smart card for recognition process. Derlog and MorphoSmart can be applicable in a number of various situations based on PC and other operating systems whereas MiY-ID is designed to use only for access control device. All three products is regulated by globally accepted such as American National Standards Institute (ANSI), National Institute of Standards and Technology (NIST), Federal Information Processing Standard (FIPS) and Federal Bureau of Investigation (FBI).





Figure 4: Three commercially available AFRSs used in the study (a) DERMALOG AFIS (b) MiY-ID and (c) Morpho

All three use optical technology for image capturing. All three products capture images with 500 ppi resolution which allow the systems to extract and use level-1 and level-2 features in the fingerprint. In terms of orientations, Dermalog has capability of handle a variation of up to 3600 whereas MiY-ID can only cope with a variation of up to 900. Though MorphoSmart is not designed to handle variation in orientation, it instructs the user for precise orientation as well as right pressure applied on to the scanner. All three products can perform identification process (1: N matching). However DERMALOG and MarphoSmart can also be used for authentication (1:1 matching). When the speed of the matching processing is concerned, DERMALOG performs exceptionally well with 100,000 matches per second compare to MorphoSmart with only 12500 matches per second. This large difference may be due to the fact that DERMALOG is run on PC or UNIX computer system whereas MorphoSmart is run on dedicated standalone device. Miy-ID and MophoSmart provides security for template by having encryption whereas DERMALOG does not provide any encryption methods for template storage. None of these product support spoof attack. This comparison study extracts the fact that AFRS has many variations in its specifications which depend on the type of use.

CONCLUSION

Automatic Fingerprint Recognition System has been used for many identity management applications and has evolved over the decade very rapidly. The need for automatic fingerprint identification has increased over a decade, both commercial and government applications. Image capturing technologies, image enhancement and image matching algorithms have advanced to a state where the fingerprint recognition can be performed with high accuracy and low FAR and FRR. These advancements have been verified through a comparison study among three commercially available AFRSs and presented in this paper. From this study and literature, it can also be concluded that future work should include liveness detection and unsupervised identification in

order to make the AFRS more appropriate in modern-world high security applications.

Overall AFRS has simplified the complex identification process to a single point (a fingerprint) with many advantages in terms of economy, reliability, robustness, user-friendly, and efficiency.

References

[1] Maltoni, D., Maio, D., Jain, A.K., and Prabhakar, S. (2009), Handbook of fingerprint recognition-second edition, Springer, New York.

[2] Gupta, A., Buckley K., and Sutton R. (2008), "Latent fingermark pore area reproducibility", Forensic Science International, Vol. 179, No. 2-3, pp. 172–175.

[3] Chellappa, R., Phillips, J. and Reynolds, D. (2006), "Special Issue on Biometrics: Algorithms and Applications", Proceedings of the IEEE, Vol. 94, No. 11, pp. 1912-1914.

[4] Memon, S., Sepasian, M. and Balachandran, W. (2008), "Review of Finger Print Sensing Technologies", Proceeding of the 12th IEEE International Multitopic Conference - INMIC 2008, pp. 226-23.

[5] Jain, A., Chen, Y. and Demirkus, M. (2006), "Pores and Ridges: Fingerprint Matching Using Level 3 Features", Pattern Recognition, ICPR 2006. 18th International Conference on Pattern Recognition (ICPR), Vol. 4, pp. 477-480.

[6] Manivannan, N., Memon, S. and Balachandran, W. (2010), "Automatic detection of active sweat pores of fingerprint using high- pass and correlation filtering", Electronics Letters, Vol. 46, No. 18, pp. 1268-1269.

[8] Xiaohui, R., Jinfeng, Y., Henghui, L. and Renbiao, W. (2009), "Multifingerprint Information Fusion for Personal Identification Based on Improved Dumpster-Shafer Evidence Theory", Electronic Computer Technology, International Conference on Electronic Computer Technology, pp. 281-285.